

Page 1



Page 2



Survey of Surveillance Mammography Practice after treatment of Primary Breast Cancer

Page 3

Clare Robertson
Research Fellow
Health Services Research Unit
University of Aberdeen 3rd Floor
Health Sciences Building
Aberdeen AB25 2ZD
Tel: 01224 551100
Fax: 01224 554580
c.robertson@abdn.ac.uk

Page 4

This questionnaire is about your current and ideal surveillance mammography practice for women who have had breast conserving surgery or mastectomy for primary breast cancer. This survey should take no longer than 5-10 minutes to complete.

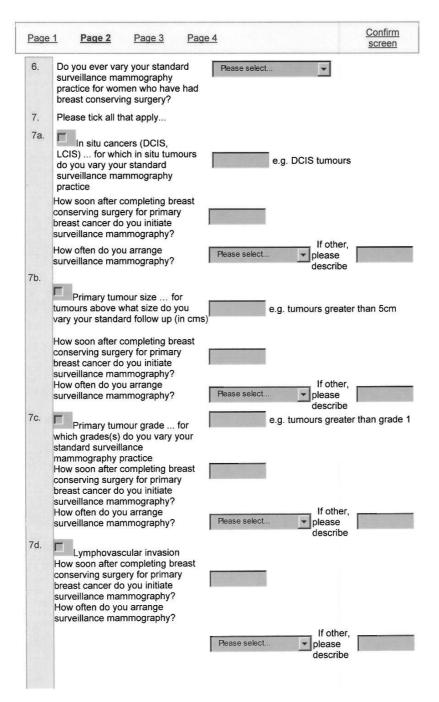
		10 And Color 10
	Section A : Background	
1.	What is your speciality	Please select If other, please describe
2.	Please name your NHS Trust (please write in full instead of abbreviating)	
3.	How many women with newly diagnosed breast cancer does your unit manage annually (include both symptomatically and screen-detected)	Please select
4.	How soon after completing surgery for primary breast cancer do you initiate surveillance mammography? (answer in months)	months
	Section B : Your Standard Surveillance N	lammography Practice
	For women who have had breast conser	ving surgery
5.	Please describe your standard surveillance r surgery	mammography for women who have had breast conserving
	I arrange surveillance mammography	Annually If other, please describe
		Next >>

This project is funded by the NHS R&D Programme Health Technology Assessment Programme (HTA Project 07/47/01). The views and opinions expressed therein are those of the authors and do not necessarily reflect those of the Department of Health. HSRU is funded by the Chief Scientist Office of the Scottish Government Health Directorates. The authors accept full responsibility for this survey.



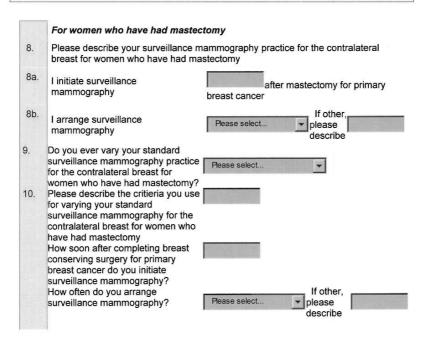
NIHR Health Technology Assessment programme funded project

This questionnaire is about your current and ideal surveillance mammography practice for women who have had breast conserving surgery or mastectomy for primary breast cancer. This survey should take no longer than 5-10 minutes to complete.

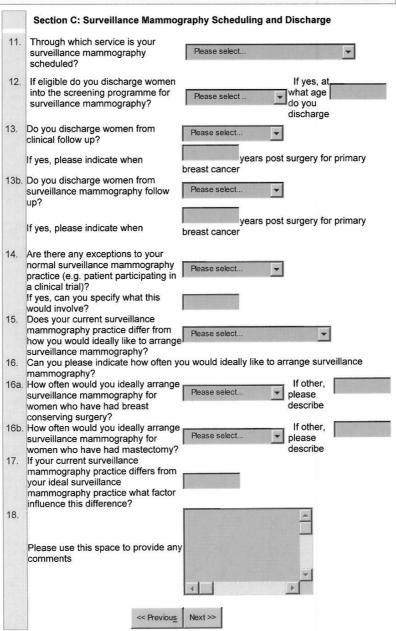


7e.	Age for which ages do you vary your standard surveillance mammography practice How soon after completing breast conserving surgery for primary breast cancer do you initiate surveillance mammography?	e.g. under 30 years
	How often do you arrange surveillance mammography?	lf other, please describe
7f.	Absence of radiotherapy How soon after completing breast conserving surgery for primary breast cancer do you initiate surveillance mammography?	
	How often do you arrange surveillance mammography?	Please select please describe
7g.	Combination of criteria above Please describe which criteria you combine How soon after completing breast conserving surgery for primary breast cancer do you initiate surveillance mammography?	e.g. women under 30 who has lymphovascular invasion
	How often do you arrange surveillance mammography?	lf other, please describe
7h.	Other Other criteria not listed above How soon after completing breast conserving surgery for primary breast cancer do you initiate surveillance mammography? How often do you arrange surveillance mammography?	

 Page 1
 Page 2
 Page 3
 Page 4
 Confirm screen



 Page 1
 Page 2
 Page 3
 Page 4
 Confirm screen



This project is funded by the NHS R&D Programme Health Technology Assessment Programme (HTA Project 07/47/01).

The views and opinions expressed therein are those of the authors and do not necessarily reflect those of the Department of

Health.

HSRU is funded by the Chief Scientist Office of the Scottish Government Health Directorates. The authors accept full responsibility for this survey.

